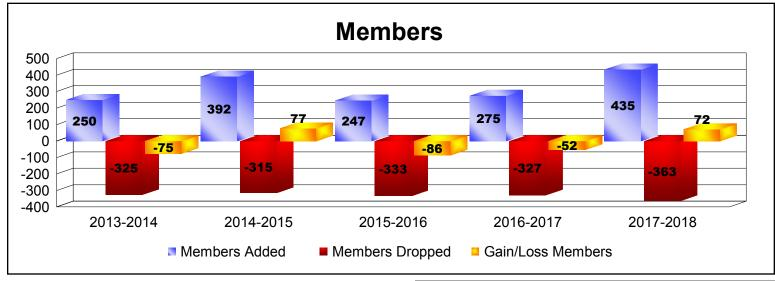
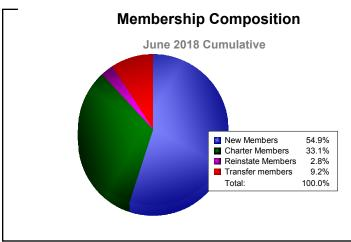
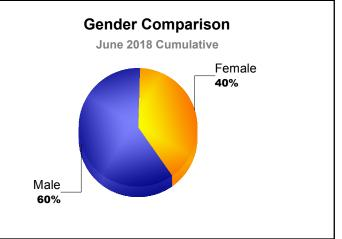
District 201Q1 AUSTRALIA

Year	New Clubs	Dropped Clubs	Gain/ Loss Clubs	New Members	Charter Members	Reinstate Members	Transfer Members	Total Member Added	Total Members Dropped	Gain/ Loss Members
2013-2014	0	-4	-4	221	3	5	21	250	-325	-75
2014-2015	1	-3	-2	283	47	12	50	392	-315	77
2015-2016	0	-1	-1	211	3	8	25	247	-333	-86
2016-2017	2	-2	0	196	47	8	24	275	-327	-52
2017-2018	4	-3	1	239	144	12	40	435	-363	72
Average	1	-3	-1	230	49	9	32	320	-333	-13
4 3 2 1 0 -1 -2 -3 -4	-4	4		-2	0	-1	2 -2	0	3	
2013-2014			2014-2015 New Clubs		2015-2016 Dropped Clubs		2016-2017 Gain/Loss Clubs		2017-2018	







MBR0065